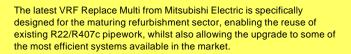


PUHY-RP750YSJM-B

Replace Multi Y Series 30hp Outdoor Unit R410A Heat Pump



- Tried and tested technology that's been employed for over 5 years
- Efficient use of existing resources refrigerant piping, control and power wiring and less waste materials
- Reduced installation time with minimised disruption
- Ability to replace many non Mitsubishi Electric systems



Pictures not to scale

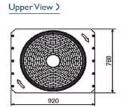
Product Details

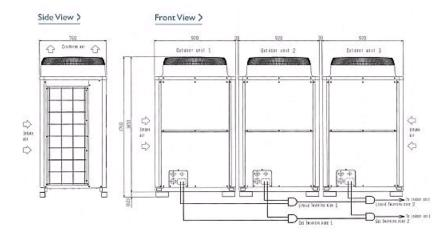
PUHY-RP750YSJM-B	
Capacity (kW):	
Heating (Nominal)	95.0
Cooling (Nominal)	85.0
Heating (UK)	91.2
Cooling (UK)	78.2
Power Input (kW) Heating (Nominal)	21.78
Power Input (kW) Cooling (Nominal)	24.14
Power Input (kW) Heating (UK)	28.75
Power Input (kW) Cooling (UK)	20.28
Max No. of Connectable Indoor Units	32
Airflow(m3/min)	185 /185 /185
Noise (dBA)	62
Width - mm	920 + 920 + 920
Depth - mm	760
Height - mm	1710
Weight - kg	255 + 255 + 255
Electrical Supply	380-415v, 50Hz
Phase	3
Mains Cable No. Cores	4 + earth
Starting Current (A)	8
Running Current (A) - Heating	36.5
Running Current (A) - Cooling	39.7

Piping Restrictions	
Total Piping Length (m)	250
Furthest Piping Length (m)	100
Furthest Piping Length after 1st Branch (m)	40
Between Indoor and Outdoor Units - Height (m)	50
Between Indoor and Indoor Units - Height (m)	15

Dimension

PUHY-RP750YSJM-B







Telephone: 01707 282880

Email: air.conditioning@meuk.mee.com Website: http://www.mitsubishielectric.co.uk/aircon

Mitsubishi Electric reserves the right to make any variation in technical specification to the equipment described, or to withdraw or replace products without prior notification or public announcement.



Tel:

Fax:



